





# SUV with added personality

More athletic and dynamic than ever, Renault CAPTUR boasts a strong SUV identity. The high ground clearance, the iconic two-tone body and the C-shaped LED signature lighting\* give it an unmistakable presence on the road.

<sup>\*</sup> Standard on Techno and above







# Technology made simple

With the EASY LINK multimedia system, accessing connected services has never been so simple. It's compatible with Android Auto™ and Apple CarPlay™, so you can easily connect your smartphone and get your favourites apps on the 7"\* or 9.3"\*\* touchscreen. Renault CAPTUR comes with 3-year free 4G connectivity allowing automatic maps updates and access to real-time traffic or fuel prices. With the Google Search function you don't need to know the exact address of your destination, simply type the name of the place and the navigation system will find it for you.

Android Auto™ is a trademark of Google Inc.

Apple CarPlay™ is a trademark of Apple Inc.


\* 7" touchscreen on evolution & techno

\*\* 9.3" touchscreen on r.s. line & E-Tech engineered



# Always connected with MY Renault

Accessible on your smartphone through the MY Renault App or on a web portal, MY Renault allows you to interact with your vehicle remotely via a range of connected services designed to make your life easier. It will allow you to plan your journeys, locate your vehicle or monitor servicing requirements and schedule an appointment to your chosen Renault dealership.





### Discover MULTI-SENSE

Renault CAPTUR offers a driving experience adaptable to your mood. The MULTI-SENSE\* system allows you to chose between 3 driving modes (My Sense, ECO or Sport) and 8 different colours for the ambient lighting.

\*Standard from Techno Note: 9.3" portrait touchscreen available from r.s. line





# Make no compromise on practicality

Enjoy a large SUV interior space designed to give you maximum comfort. Make the most of one of the largest boot volume in the category (up to 536L\*). The ingenious sliding rear bench can slide 16cm forwards or backwards, creating either more space for passengers or a larger boot. Need to transport long or bulky items? Make room in the back thanks to the folding bench seat to benefit from a huge 1,275 l of space.



<sup>\*</sup> Petrol & mild hybrid versions

### Renault CAPTUR E-Tech hybrid

Renault CAPTUR E-Tech hybrid uses a similar hybrid technology to the E-Tech Plug-in hybrid version. The main difference is the smaller traction battery which doesn't require you to charge it, as it mainly charges through regenerative braking and recovered energy from the petrol engine.

Its two electric motors work together with the petrol engine when you pull away, come to a standstill or when you need extra power in acceleration phases. The result: reduced fuel consumption and improved driving pleasure from the electric power.

Renault CAPTUR E-Tech hybrid is ideal if you wish to reduce your fuel costs but don't have the possibility to install a charge point at home, or access one at work.







### Renault CAPTUR E-Tech Plug-in hybrid: electric on demand

Renault CAPTUR E-Tech Plug-in hybrid is the most efficient, yet most dynamic CAPTUR to date. Combining an efficient 1.6L petrol engine with a 9.8 kWh battery and two electric motors, it delivers 160 hp and allows day-to-day full electric driving; ideal for zero emission commuting. On the occasional long journeys, Renault CAPTUR E-Tech Plug-in hybrid will run using both the petrol engine and the electric motors offering unprecedented flexibility. This clever combination is the result of Renault's decade-long expertise in electric vehicles coupled with Formula 1® technology applied to road cars





### The best of both worlds

Renault CAPTUR E-Tech Plug-in hybrid offers all the benefits of CAPTUR and more. Experience a cleaner, more dynamic SUV drive with confident acceleration while lowering your running costs. Charging is also simple: it will take up to 3h on a dedicated home wallbox. Alternatively, you can also use one of the thousands of public charge points across the UK.

### Charging the Renault CAPTUR E-Tech Plug-in hybrid

Charging every day is important to make the most of Renault CAPTUR E-Tech Plug-in hybrid.

Charging method	Usually found at	Charging time <sup>(1)</sup> Empty to full
Mode 3 cable	Home	3h00 <sup>(1)</sup>
3.7 kW / 7kW	Home / Work / Public locations (supermarket, street)	3h
22 kW	Work / Public locations (supermarket, street)	3h

Renault CAPTUR E-Tech Plug-in can charge at a maximum rate of 3.7 kW.

#### What are the benefits of each charging method?

Charging location	Benefits
At home	The most convenient way to charge your Renault CAPTUR E-Tech Plug-in hybrid is at home overnight so you can enjoy a full battery every morning
At work	Plug in when you're at work so you can leave fully charged at the end of the day and maximise zero emission driving on your way home
At public locations	Public charging gives you the opportunity to top up your battery at convenient locations like supermarket or car parks

#### Not sure to find charge points around you?

Use your EASY LINK navigation or MY Renault APP to find local charge points around your route.




### Charging cables

**Mode 3 cable:** 6m long, plug T2 type male/female compatible with WallBox or public quick charge infrastructure (3h00 charging time). Maximum current of 16A.

**Type 2 (mode 3):** comes as standard, this is the cable you would need to use if you install a dedicated charger at home. Length: 6m. Charging capacity: 3.7 kW. Charging time: 3h.

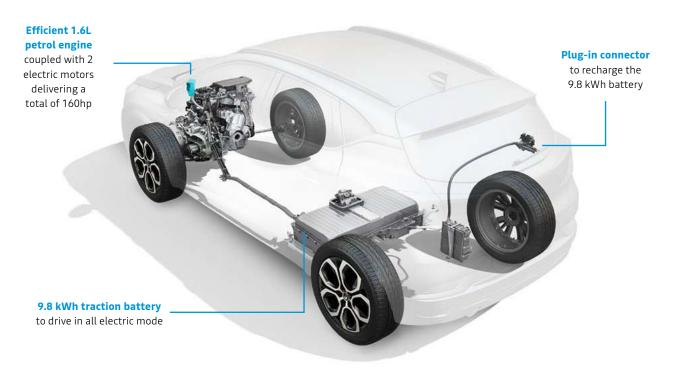
## 8 year battery warranty



For added reassurance and peace of mind, the traction battery on Renault CAPTUR E-Tech comes with an 8 year/100,000 mile warranty<sup>(2)</sup>, giving you confidence in our technology and on the road.

<sup>(1)</sup> Charging time depends on temperature, battery wear, power delivered by the station and battery charge level. (2) 8 year/100,000 mile traction battery warranty (whichever is reached first). For full Warranty Terms and Conditions please visit www.renault.co.uk/

### Driving the Renault CAPTUR E-Tech Plug-in hybrid



### It drives easily, just like an automatic

### **Starting off**Always in electric mode

Renault CAPTUR E-Tech Plug-in hybrid makes no noise when you start it. It uses the main electric motor to start in full electric mode; improving fuel economy, reducing emissions and maximising driving comfort.

## **Electric drive**Zero-emission drive

Use it like an electric car for dayto-day trips to reduce the running costs and enjoy the pleasure of electric drive.

### **Hybrid drive**The best of both worlds

On the occasional long journeys the electric motors and the petrol engine work together to maximise fuel economy. The vehicle will always choose the optimal mode to maximise efficiency.

## Deceleration / braking Energy recovery

Just like on a Formula 1® car, the system will capture energy through regenerative braking to help recharge your battery. This boost increases when you select the B Mode on the gear selector.


### **Reversing**Always in electric mode


Reversing is always in full electric mode to further improve fuel economy and lower exhaust emissions.

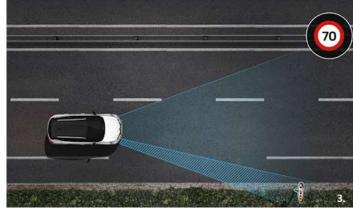
# Cutting edge technology

Renault CAPTUR is equipped with the highest level of technology designed to improve safety. It also features technologies from the class above, paving the way to autonomous driving.

- 1. Renault Pure Vision LED headlights. Standard across the range, the Pure Vision full LED headlights provide greater visibility at night. With automatic high-beam\*, Renault CAPTUR will switch to low beam as you enter a built up area or approach another vehicle.
- **2.** Lane Departure Warning and Lane Keeping Assist. Standard across the range, these driver aids alert you and gently correct your trajectory if your vehicle changes lane without signalling.
- **3. Traffic Sign Recognition.** Renault CAPTUR informs you of speed limits so you are always aware of speed limits.









# Colours















- (1) Non metallic paint
- (2) Optional metallic paint
- (3) Optional Renault ID metallic paint
- (4) Not available for E-Tech engineered

Every effort has been made to ensure that the information, descriptions, and images were correct at the time of publication however images may not always reflect the exact version selected. It should be noted that limitations on screen do not permit the subtle paintwork shades on this page to be shown with absolute accuracy.

### A large choice of combinations

Customise your CAPTUR with a choice of 8 body colours and a contrasting black roof option.

Body/roof colour*	Diamond Black
Boston Blue	
Diamond Black	
Oyster Grey	
Highland Grey	
Arctic White	
Flame Red	
Iron Blue	

 $<sup>\</sup>ensuremath{^{\star}}$  Also available with one-tone. Optional two-tone on evolution.

### evolution - Added comfort and style





17" Ediris alloy wheels



Black and grey cloth upholstery



### Standard equipment

#### Safety & Driving Assistance

- Anti drill door locks and locking fuel cap
- Central door locking
- Deadlocking
- Driver and passenger front, side, head and curtain airbags
- Driver height adjustable seat belt
- Front and rear no seatbelt warning sound
- Front dash warning indicator in case of heavy braking
- ISOFIX child seat fixing points on rear outermost seats
- Rear door and window child locking function (front driver door control panel) for rear door
- Remote central locking
- Tyre inflation kit
- Tyre pressure warning light
- Front driver window with one touch facility and anti-pinch function
- ABS with EBA (Emergency Brake Assist)
- Traffic Sign Recognition
- Cruise control and speed limiter
- ECO mode function

- ESC (Electronic Stability Control)
- Gear change indicator
- Hill Start Assist
- Trip Computer
- Variable assistance electric power steering
- Automatic headlights
- Rear windscreen wiper
- Electronic parking brake
- Lane Departure Warning
- Lane Keep Assist
- E-Call: automated emergency call
- Rear parking sensors
- Traffic Sign Recognition with overspeed alert

#### Exterior

- 17" Ediris alloy wheels
- One-tone exterior paint
- Full LED front headlights with integrated daytime running lights and LED rear fog light
- Door mirrors body coloured, electrically adjustable and heated

- Black gloss side door protection with chrome insert
- Extra-tinted rear windows and tailgate

#### Interior

- Black and grey cloth upholstery
- Black soft touch dashboard with black gloss air vent surrounds
- Synthetic leather steering wheel

#### Comfort & Convenience

- Automatic air conditioning with one touch quick demist function and air quality regulator
- Automatic windscreen wipers
- Automatic headlights
- Hands-free keycard
- Driver's seat height adjustment
- Front electric windows with one touch function drivers side
- · Rear electric windows
- Heating system with pollen filter
- Height and reach adjustable steering wheel
- Rear seats 60:40 split and fixed base

• Central console with storage

#### Communication & On-board Technology

- 12V socket
- 4.2" TFT Driver information display
- EASY LINK 7" touchscreen with navigation, Google search & traffic information, Bluetooth, DAB radio, USB ports and compatible with Apple CarPlay™ & Android Auto™

#### E-Tech Hybrid specific equipment

- Exterior E-Tech badge on tailgate
- Interior E-Tech badge on central console
- 7" TFT driver information display
- EV button to activate electric only mode

### techno - A premium look with of host a new technologies





18" Pasadena diamond cut alloy wheels



Black and grey cloth upholstery with synthetic leather and grey stitching



### Additional equipment to evolution

#### **Driving Assistance**

- Front and rear parking sensor with rear-view camera
- Electronic parking brake with auto-hold function
- Auto-dimming rear-view mirror

#### Exterior

- 18" Pasadena diamond cut alloy wheels with grey inserts
- Exterior chrome enhancements
- Two tone paint with contrasting roof
- Shark fin antenna
- C-shaped LED front & rear lighting signature with 3D effect on the rear lights
- Longitudinal roof bars

#### Interior

 Black and grey cloth upholstery with synthetic leather and grey stitching

#### Comfort & Convenience

- Modular boot floor with 2 levels
- Automatic high/low beam headlights
- Front passenger height adjustable seat

#### Communication & On-board Technology

- MULTI-SENSE: 3 driving modes and 8 ambient lighting
- 7" TFT Driver information display

#### E-Tech Hybrid specific equipment

- Exterior E-Tech badge on tailgate
- Interior E-Tech badge on central console
- 10" TFT driver information display (Plug-in Hybrid only)
- Mode 3 cable 6m long: Plug T2 type male/ female compatible with WallBox or public quick charge infrastructure
- EV button to activate electric only mode

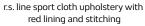
### r.s. line MY22 - A sporty look inspired by the world of motorsport





18" diamond cut 'Le Castellet' alloy wheels







### Additional equipment to techno

#### Exterior

- 18" diamond cut 'Le Castellet' alloy wheels
- Specific front bumper with F 1® blade and honeycomb front grille,
- Grey skid plates front & rear
- Double chromed exhaust tailpipes elements
- r.s. line badges on front wing and hatch door

#### Interior

- R.S. Line sport synthetic leather & cloth upholstery with red lines and red stitching
- Black interior roof lining
- Perforated leather steering wheel with red stitching and r.s. line badge
- Aluminium "Renault Sport" door sills
- Aluminium pedals
- Red insert on air vents
- · Carbon style dashboard
- Frameless rear view mirror

#### Communication & On-board Technology

- EASY LINK 9.3" touchscreen with navigation, Google search & traffic information, Bluetooth, DAB radio, USB ports and compatible with Apple CarPlay™ & Android Auto™
- 10" TFT digital driver information display

### E-Tech engineered





18" E-Tech engineered diamond cut alloy wheels





E-Tech engineered suede-leather upholstery with gold stitching

### Additional equipment to techno

#### Exterior

- 18" E-Tech engineered Le Castellet diamond cut alloy wheels with gold inserts
- Gold front bumper with F1® blade
- Shiny black front and rear skid plates
- Gold E-Tech badges on hatch door

#### Interior

- E-Tech engineered leather-suede upholstery with gold lines and stitching
- Black interior roof lining
- E-Tech engineered leather steering wheel with gold E-Tech badge
- Aluminium "Renault Sport" door sills
- Aluminium pedals
- Gold insert on air vents
- Carbon style dashboard
- Frameless rear view mirror
- Flying console with e-shifter gear selector

#### Communication & On-board Technology

 EASY LINK 9.3" touchscreen with navigation, Google search & traffic information, Bluetooth, DAB radio, USB ports and compatible with Apple CarPlay™ & Android Auto™


#### E-Tech Hybrid specific equipment

- Exterior gold E-Tech engineered E-Tech badge on tailgate
- 10" TFT driver information display
- Mode 3 cable 6m long: Plug T2 type male/ female compatible with WallBox or public quick charge infrastructure
- EV button to activate electric only mode

# Upholstery



Grey and black fabric upholstery with stripes(1)



r.s. line sport cloth upholstery with red lining and stitching



Black and grey cloth upholstery with synthetic leather and grey stitching (2)



E-Tech engineered suede-leather upholstery with gold stitching

- (1) Standard on evolution
- (2) Standard on techno

# Wheels



17" Ediris alloy wheels



18" E-Tech engineered diamond cut alloy wheels



18" Pasadena diamond cut alloy wheels



18" diamond cut 'Le Castellet' alloy wheels

17" Ediris diamond cut alloy wheels
18" Pasadena diamond cut alloy wheels
18" Le Castellet diamond cut alloy wheels
18" E-Tech ENGINEERED alloy wheels

evolution	techno	r.s. line	E-Tech engineered
•	-	-	-
-	•	-	-
-	-	•	-
-	-	-	•

# Equipment and options\*

	evolution	techno	Rive Gauche	r.s. line mild hybrid	E-Tech engineered
SAFETY					
ABS with EBA (Emergency Brake Assist)	•	•	ě	•	•
Airbag deactivation - front and side, drivers and passengers	•	•	•	•	•
Anti drill door locks and locking fuel cap	<u>•</u>	•	•	•	•
Central door locking Deadlocking	•	•	•	•	•
Distance warning alert	•	<del> </del>	<del> </del>	<del>.</del>	•
Driver and passenger front, side, head and curtain airbags	•	•	•	•	•
<u>Driver height adjustable seat belt</u>	•	•	•	•	•
Front and rear no seatbelt warning sound Front driver window with one touch facility and anti-pinch function	•	•	•	•	•
ISOFIX child seat fixing points on rear outermost seats	•	•	•	<del> </del>	•
Rear door and window child locking function (front driver door control panel) for rear door	•	•	•	•	•
Renault Automatic Emergency assist (E-Call)	•	•	•	•	•
Space-saver spare wheel - not available on PHEV versions Traffic sign recognition with overspeed prevention (linked with speed limiter)	0	0	0	0	0
Tyre inflation kit	•	•	•	•	•
Tyre pressure warning light	•	•	•	•	•
DRIVING ASSISTANCE					
AEBS - Active Emergency Braking System	-		•	•	•
Cruise control and speed limiter	•	•	•	•	•
ECO mode function	•	•	•	•	•
ESC (Electronic Stability Control)	•	•	•	•	•
Gear change indicator Hill start assist	•	•	•	•	•
Lane departure warning	•	•	•	•	•
Lane keep assist	•	•	•	•	•
Trip computer	•	•	•	•	•
Variable assistance electric power steering	•	•	•	•	•
PARKING ASSISTANCE					
Rear parking sensors	•	-	-	-	-
Front & rear parking sensors	-	•	•	•	•
Rear-view camera	<u> </u>	•	•	•	•
Automatic headlights					
Automatic high / low beam	• -	•	•	•	•
Automatic windscreen wipers with rain sensors	•	•	•	•	•
C-shaped LED front & rear lighting signature with 3D effect on the rear lights	-	•	•	•	•
Full LED headlights	•	•	•	•	•
LED rear fog light	•	•	•	•	•
EXTERIOR STYLING					
17" Ediris diamond cut alloy wheels	•	-	-	-	-
18" Pasadena diamond cut alloy wheels with grey inserts	-	•	-	-	-
18" Shiny black Pasadena diamond cut alloy wheels  18" Le Castellet diamond cut alloy wheels	<u>-</u>	<u>-</u>	<u> </u>	<u>-</u>	<u> </u>
18" E-Tech engineered Le Castellet diamond cut alloy wheels with gold inserts		-	-	<del>-</del>	•
Longitudinal roof bars	-	•	•	•	•
Black side door protection	•	-	-	-	-
Glossy black side door protection Black side door protection with chrome insert	<u> </u>	•	•	<u>-</u>	- •
Grey front & rear skid plates	•	•	<del> </del>	•	<u> </u>
Shiny black front and rear skid plates	-	-	-	-	•
r.s. line Gun Metal Grey exterior bumper styling	-	-	-	-	0
One-tone paint - Matching roof and body colour  Two-tone paint - Contracting roof colour	•	0	0	0	0
Two-tone paint - Contrasting roof colour Front grille with chrome on upper part	<u> </u>	•	<u> </u>	•	•
Chrome around front air deflectors, on front wing deco element and window lining		•	-	-	-
Shark fin antenna	-	•	•	•	•
Front bumper with F1 <sup>®</sup> blade and honeycomb front grille Gold front bumper with F1 <sup>®</sup> blade	-	-	-	•	<u>-</u>
Gold front bumper with F1® blade E-TECH Badging (on bottom right) New design from SOP E-tech Engineering	<del>-</del>	-	-	-	•
Front fenders decopart - Shiny black with shinny black insert	- -	<del>-</del>	<u>-</u>	- -	•
Double chromed exhaust tailpipes elements	-	-	-	•	-

	evolution	techno	Rive Gauche	r.s. line mild hybrid	E-Tech engineered
INTERIOR STYLING					
Aluminium pedals			-	•	•
Aluminium "Renault Sport" door sills			-	•	•
Black and grey cloth upholstery	•				<del>_</del>
Black and grey cloth upholstery with synthetic leather and grey stitching		•	_	_	
Rive Gauche Specific Black cloth upholstery with synthetic leather	-	<del>-</del>	•		-
R.S. Line sport synthetic leather & cloth upholstery with red lines and red stitching	<u>_</u>	<u>_</u>	<u>-</u>	•	<u>_</u>
E-Tech engineered leather-suede upholstery with gold lines and stitching		<u> </u>	-		•
Dark interior roof lining		<u>-</u>			
Black soft touch dashboard			•	<u> </u>	•
	•	•	•		
Carbon style soft touch dashboard	<del>-</del>	<u>-</u>		•	•
Glossy black insert on dashboard	<del></del>	<del>-</del>	•	<del>-</del>	<del></del>
Extra-tinted rear windows and tailgate	•	•	•	•	•
Synthetic leather steering wheel	•	•	•	-	<del>-</del>
Perforated leather steering wheel with red stitching and r.s. line badge	-		-	•	-
E-Tech engineered leather steering wheel with gold E-Tech badge	<u> </u>	-	<u>-</u>	-	<u> </u>
Frameless rear-view mirror	<del>-</del>	<u>-</u>	-	•	•
Flying console with e-shifter gear selector	<u>-</u>	<del>-</del>	-	-	<u> </u>
COMFORT & CONVENIENCE					
Automatic air conditioning with one touch quick demist function and air quality regulator	•	•	•	•	•
Rear air vents	•	•	•	•	•
Front and rear electric windows	•	•	•	•	•
Heating system with pollen filter	•	•	•	•	•
Height and reach adjustable steering wheel	•	•	•	•	•
Rear seats - 60:40 split and fixed base	•	•	•	•	•
Modular boot floor	-	•	•	•	•
Central console with storage	•	•	•	•	•
Rear windscreen wiper	•	•	•		•
Electronic parking brake	•			-	
Electronic parking brake with auto-hold function		•	•	•	•
Auto-dimming rear-view mirror		•	•	•	•
Hands-free keycard - Keyless access & start	•	<del> </del>	<del>`</del>	<del>`</del>	<u>`</u>
Driver's seat height adjustment	•		•	•	•
Front passenger height adjustable seat	<u>-</u>	<del> </del>	•	•	•
Sliding rear bench	•	•	•	•	•
Standard bulb front rooflights		<del>-</del>	<del>_</del>	<del>_</del>	<u> </u>
LED front rooflights	•	•	•	•	•
COMMUNICATION & ON-BOARD TECHNOLOGY	<del>-</del>	•	•		•
Smartphone integration with Apple CarPlay™ & Android Auto™	•	•	•	•	•
Bluetooth, DAB radio, USB ports	•	•	•	•	<u> </u>
EASY LINK 7" touchscreen with navigation, Google search & traffic information	•	•	-	-	-
EASY LINK 9.3 " portrait touchscreen with navigation, Google search & traffic information	<u>-</u>	<u>-</u>	•	•	•
MULTI-SENSE: 3 driving modes and 8 ambient lighting		•	•	•	•
4.2" TFT driver information display	•	<u>-</u>	-	-	-
7" TFT driver information display	Standard on HEV only	•	•	-	-
10" TFT digital driver information display	-	Standard on PHEV only	-	•	•
E-Tech PLUG-IN SPECIFIC EQUIPMENT					
Mode 3 cable 6m long: Plug T2 type male/female compatible with WallBox or public quick charge infrastructure (3h00 charging time)	-	•	-	-	•
EV button to activate 100% electric drive	-	Standard on HEV & PHEV only	Standard on HEV	-	Standard on HEV & PHEV only
Scheduled charging, heating and air conditioning using the EASY LINK multimedia system	-	• •	-	-	•
'B' Brake Mode - One-pedal driving with increased regenerative braking	•	•	•	_	•

<sup>• =</sup> Standard (therefore no cost); o = Optional; - = Not available; Android Auto<sup>TM</sup> is a trademark of Google Inc. Apple CarPlay<sup>TM</sup> is a trademark of Apple Inc.
\*Vehicle specification, price, technical features and consumption figures may vary for any new factory orders due to new models being launched. Please speak to your local dealer for more information prior to placing an order.

# Key information\*

For prices, please refer to the Renault Car Price Guide available at your local dealer and on www.renault.co.uk

VERSIONS	WLTP CO₂ (g/km) Combined	Fuel type	Combined fuel consumption (mpg)**	ВНР	Benefit in kind†	Insurance group
evolution TCe 90 MY22	131	Petrol	48.7	90	31%	12
evolution mild hybrid 140 MY22	131	Petrol (mild hybrid)	48.7	140	31%	20
evolution E-Tech hybrid 145 MY22	106	Petrol - Hybrid (HEV)	60.1	145	26%	19
techno TCe 90 MY22	133	Petrol	47.9	90	32%	12
techno mild hybrid 140 MY22	132	Petrol (mild hybrid)	48.7	140	31%	21
techno E-Tech hybrid 145 MY22	107	Petrol - Hybrid (HEV)	58.9	145	26%	19
techno E-Tech plug-in hybrid 160 MY22	30	Petrol - Electric (PHEV)	217.3	160	12%	21
Rive Gauche TCe 90	134	Petrol	47.9	90	32%	8
Rive Gauche E-Tech hybrid 145	107	Petrol - Hybrid (HEV)	58.9	145	26%	13
r.s. line mild hybrid 140 MY22	132	Petrol (mild hybrid)	48.7	140	31%	15
E-Tech engineered hybrid 145 MY22	107	Petrol - Hybrid (HEV)	60.1	145	26%	20
E-Tech engineered plug-in hybrid 160 MY22	TBC	Petrol - Electric (PHEV)	TBC	160	12%	22

<sup>\*</sup>Vehicle specification, price, technical features and consumption figures may vary for any new factory orders due to new models being launched. Please speak to your local dealer for more information prior to placing an order.

<sup>†</sup>Benefit-in-Kind rates for vehicles registered from 1st April 2021, Renault UK Limited does not offer tax advice and recommends that all company car drivers consult their own accountant with regards to their particular tax position.

OPTIONS	evolution	techno	r.s. line	E-Tech engineered
Non Metallic Paint: Boston Blue	•	0	0	-
Non Metallic Paint: Boston Blue with Diamond Black Roof	0	● (F0C)	● (F0C)	-
One-tone paint - Matching roof & body colour (does not include paint cost)	•	0	0	0
Two-tone paint - Contrasting black roof & body colour (does not include paint cost)	0	● (F0C)	● (F0C)	● (FOC)
Metallic paint: Oyster Grey, Diamond Black, Highland Grey, Arctic White	0	0	0	0
Renault id metallic paint: Flame Red	0	0	0	-
Renault id metallic paint: Iron Blue	0	0	0	0
Space-saver spare wheel (N/A on PHEV)	0	0	0	0
r.s. line Gun Metal Grey exterior bumper styling	-	-	-	0

<sup>•=</sup> Standard; o= Optional; -= Not available \*Not available with E-Tech Plug-in hybrid

#### **EASYLIFE SERVICE PLAN**

3 Years / 30,000 miles

4 Years / 40,000 miles

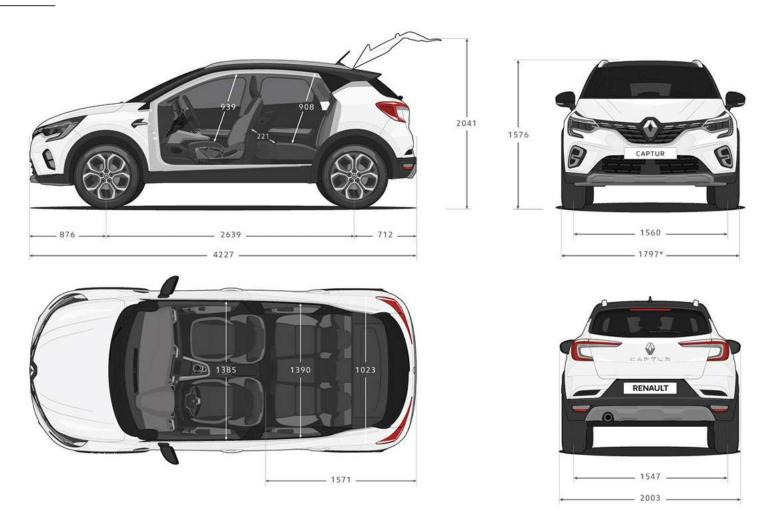
One off\* and monthly\*\* payment options available

\*The EasyLife Service Plan offer is available for all retail vehicles and valid at participating dealers only or Renault.co.uk and can be purchased up to 12 months after registration or before the first service (whichever is sooner). Vehicles must be ordered between 01 July 2022 to 30 September 2022 and registered to 31 December 2022. \*\*The EasyLife Service Plan is available for eligible retail vehicles on a 36 or 48 monthly payment option and are only available at point of signing a finance agreement provided by Renault Finance. Rivers Office Park, Denham Way, Rickmansworth, WD3 9YS. Guarantees and indemnities may be required. You must be a UK resident (excluding the Channel Islands) and over the 18 to apply for finance. Terms & Conditions apply.

The Renault Service plan covers the manufacturer's minimum maintenance programme requirements for the term of the Service Plan purchased (refer to the Warranty and Service sheet in the Handover Document wallet for details). The plan ends when you reach the age or mileage limit (whichever comes first). Services must be carried out in line with the manufacturer's minimum maintenance programme requirements and servicing intervals within +/-1 month or 1,000 miles of the service interval and can only be carried out at a Renault Approved outlet. Service plans do not cover wear and tear items such as (but not limited to) tyres, wiper blades or brakes. For Service plan full Terms & Conditions visit www.renault.co.uk/owners. Cannot be part exchanged, refunded or transferred. All prices quoted are MRRP.

<sup>\*\*</sup>WLTP figures shown are for comparability purposes. Actual real-world driving results may vary depending on factors such as weather conditions, driving styles, vehicle load or any accessories fitted after registration. Depending on options fitted WLTP figures may differ, resulting in a different Vehicle Excise Duty (VED) and Benefit-in-Kind BIK) rates. Please consult with local dealer or refer to www.renault.co.uk/configurator for more information.

# Dimension diagrams



### Volumes

BOOT VOLUME (VDA)	Litres
Boot volume with bench seat pushed back (petrol/HEV/PHEV)	422/326/265
Boot volume with bench seat pushed forward (petrol/HEV/PHEV)	536/440/379
Boot volume with bench seat folded down (petrol/HEV/PHEV)	1,275/1,149/1,118

## Technical Specification

	TCe 90	Mild Hybrid 140	E-Tech Hybrid 145 Auto	E-Tech Plug-in Hybrid 160 Auto
NGINE				
mission standard	EU6D Full (RDE2)	EU6D Full (RDE2)	EU6D Full (RDE2)	EU6D Full (RDE2)
rotocole	WLTP	WLTP	WLTP	WLTP
isplacement (cc)	999	1333	1598	1598
ore x Stroke	72.2 x 81.34	72.2 x 81.34	78 x 83.6	78 x 83.6
o of Cylinders/Valves	3/12	4/16	4/16	4/16
aximum Power - kw ISO (hp DIN)	67 kW (91 hp) / 4600 rpm	103kW (140hp) / 4500 rpm	105 kW (142 hp)^	118kW (160hp)^
			Petrol engine: 148 / 3200 rpm	Petrol engine: 144 / 3200 rpr
aximum torque - Nm ISO (mkg DIN)	160 Nm / 2000 rpm	260 Nm / 1750 rpm	Electric Motor: 250 Nm	Electric motors: 205
jection Type	Turbo / Multipoint sequential	Turbo / Direct injection	MPI double injector	MPI double injector
iel Type	Unleaded petrol	Unleaded petrol	Petrol Hybrid (HEV)	Petrol Hybrid (PHEV)
attery type	Ontedaca perior	onicadea petroi	Lithium-ion (68 cells)	Lithium-ion (68 cells)
oltage (V)	- N/	۸	150 - 285	345
apacity (kWh)	_ IN/	П	1.2	9.8
	DOHC	DOHC	DOHC	DOHC
alve Gear				
op and Start	Yes	Yes	Yes	Yes
EARBOX				
umber of Forward Gears	6	6	6	6
anual - Automatic	Manual	Manual	Automatic (multimode)	Automatic (multimode)
			, ,	,
TEERING		Vaniable alaskria a Chand		
ower Assisted		Variable electric as Standard		11.1
urning Circle between kerbs/walls m		11.1		11.1
		2.63		2.63
lumber of steering wheel turns with standard tyres				2.63
umber of steering wheel turns with standard tyres USPENSION ront		MacPherson type with rectangular	r shaped lower arm and anti-roll bar	2.63
lumber of steering wheel turns with standard tyres		MacPherson type with rectangular	r shaped lower arm and anti-roll bar nmed deflection - coil springs	2.63
SUSPENSION ront ear		MacPherson type with rectangular		2.63
umber of steering wheel turns with standard tyres  USPENSION ront ear  VHEELS / TYRES	215/60 R17 96 H	MacPherson type with rectangular Torsion beam with program	nmed deflection - coil springs	
umber of steering wheel turns with standard tyres  USPENSION  ront ear  VHEELS / TYRES  yres (17" wheels)	215/60 R17 96 H 215/55 D18 05 H	MacPherson type with rectangular Torsion beam with program 215/60 R17 96 H	nmed deflection - coil springs 215/60 R17 96 H	215/60 R17 96 H
umber of steering wheel turns with standard tyres  USPENSION ront ear  VHEELS / TYRES yres (17" wheels)	215/60 R17 96 H 215/55 R18 95 H	MacPherson type with rectangular Torsion beam with program	nmed deflection - coil springs	
umber of steering wheel turns with standard tyres  USPENSION Font ear  VHEELS / TYRES vres (17" wheels) vres (18" wheels)		MacPherson type with rectangular Torsion beam with program 215/60 R17 96 H	nmed deflection - coil springs 215/60 R17 96 H	215/60 R17 96 H
umber of steering wheel turns with standard tyres  USPENSION Front ear  WHEELS / TYRES //res (17" wheels) //res (18" wheels)		MacPherson type with rectangular Torsion beam with program 215/60 R17 96 H 215/55 R18 95 H	nmed deflection - coil springs 215/60 R17 96 H 215/55 R18 95 H	215/60 R17 96 H
umber of steering wheel turns with standard tyres  USPENSION  ront ear  VHEELS / TYRES  yres (17" wheels) yres (18" wheels)  SRAKING SYSTEM  nti-locking Braking Systems (ABS)		MacPherson type with rectangular Torsion beam with program 215/60 R17 96 H 215/55 R18 95 H	nmed deflection - coil springs  215/60 R17 96 H  215/55 R18 95 H	215/60 R17 96 H
umber of steering wheel turns with standard tyres  USPENSION  ront ear  VHEELS / TYRES  yres (17" wheels) yres (18" wheels) eRAKING SYSTEM inti-locking Braking Systems (ABS) lectronic Brake Distribution (EBD)		MacPherson type with rectangular Torsion beam with program 215/60 R17 96 H 215/55 R18 95 H Star	nmed deflection - coil springs 215/60 R17 96 H 215/55 R18 95 H	215/60 R17 96 H 215/55 R18 95 H
SUSPENSION  Front ear  WHEELS / TYRES  Tyres (17" wheels)  Tyres (18" wheels)  BRAKING SYSTEM  nti-locking Braking Systems (ABS)  lectronic Brake Distribution (EBD)  ront: Ventilated Discs (mm) / width (mm)		MacPherson type with rectangular Torsion beam with program  215/60 R17 96 H  215/55 R18 95 H  Star  Star  280 /24 (16/17')	nmed deflection - coil springs  215/60 R17 96 H  215/55 R18 95 H	215/60 R17 96 H 215/55 R18 95 H 296/26 (16/17')
umber of steering wheel turns with standard tyres  USPENSION  ront ear  VHEELS / TYRES  yres (17" wheels) yres (18" wheels) eRAKING SYSTEM inti-locking Braking Systems (ABS) lectronic Brake Distribution (EBD) ront: Ventilated Discs (mm) / width (mm) ear: Drum (T) / Discs (DP) Ø (mm) - width (mm)		MacPherson type with rectangular Torsion beam with program 215/60 R17 96 H 215/55 R18 95 H Star	nmed deflection - coil springs  215/60 R17 96 H  215/55 R18 95 H	215/60 R17 96 H 215/55 R18 95 H
umber of steering wheel turns with standard tyres  USPENSION  Font ear  VHEELS / TYRES  VITES (17" wheels)  VITES (18" wheels)	215/55 R18 95 H	MacPherson type with rectangular Torsion beam with program  215/60 R17 96 H  215/55 R18 95 H  Star  Star  280 /24 (16/17')  Drum - 9"	nmed deflection - coil springs  215/60 R17 96 H 215/55 R18 95 H  andard endard	215/60 R17 96 H 215/55 R18 95 H 296/26 (16/17') Discs - 290 / 13
USPENSION  Tont ear  WHEELS / TYRES VITES (17" wheels) VITES (18" whee	215/55 R18 95 H	MacPherson type with rectangular Torsion beam with program  215/60 R17 96 H 215/55 R18 95 H  Star Star 280 /24 (16/17') Drum - 9"	215/60 R17 96 H 215/55 R18 95 H  andard andard 106 (170)	215/60 R17 96 H 215/55 R18 95 H 296/26 (16/17') Discs - 290 / 13
umber of steering wheel turns with standard tyres  USPENSION  Front fear  WHEELS / TYRES  VIES (17" wheels) VIES (18" wheels) VIES (19" wh	215/55 R18 95 H  215/55 R18 95 H  104.4 (168)  14	MacPherson type with rectangular Torsion beam with program  215/60 R17 96 H 215/55 R18 95 H  Star Star 280 /24 (16/17') Drum - 9"	215/60 R17 96 H 215/55 R18 95 H  andard andard  106 (170) 10.6	215/60 R17 96 H 215/55 R18 95 H 296/26 (16/17') Discs - 290 / 13
umber of steering wheel turns with standard tyres USPENSION ront	215/55 R18 95 H  104.4 (168) 14 19.3	MacPherson type with rectangular Torsion beam with program  215/60 R17 96 H 215/55 R18 95 H  Star Star 280 /24 (16/17') Drum - 9"	215/60 R17 96 H 215/55 R18 95 H  andard andard 106 (170)	215/60 R17 96 H 215/55 R18 95 H 296/26 (16/17') Discs - 290 / 13
JUSPENSION  FORT	215/55 R18 95 H  215/55 R18 95 H  104.4 (168)  14	MacPherson type with rectangular Torsion beam with program  215/60 R17 96 H 215/55 R18 95 H  Star Star 280 /24 (16/17') Drum - 9"	215/60 R17 96 H 215/55 R18 95 H  andard andard  106 (170) 10.6	215/60 R17 96 H 215/55 R18 95 H 296/26 (16/17') Discs - 290 / 13
umber of steering wheel turns with standard tyres  USPENSION  ront ear  WHEELS / TYRES  yres (17" wheels) yres (18" wheels)  BRAKING SYSTEM  nti-locking Braking Systems (ABS) lectronic Brake Distribution (EBD) ront: Ventilated Discs (mm) / width (mm) ear: Drum (T) / Discs (DP) Ø (mm) - width (mm)  PERFORMANCE  lastmum Speed mph (kph) - 62 mph in seconds (0-100 km/h) tanding 400 metres (s) tanding kilometre (s)	215/55 R18 95 H  104.4 (168) 14 19.3	MacPherson type with rectangular Torsion beam with program  215/60 R17 96 H 215/55 R18 95 H  Star Star 280 /24 (16/17') Drum - 9"  122 (196) 10.3 17.5	215/60 R17 96 H 215/55 R18 95 H  andard andard 106 (170) 10.6 17.9	215/60 R17 96 H 215/55 R18 95 H 296/26 (16/17') Discs - 290 / 13 107 (173) 10.1 17.5
umber of steering wheel turns with standard tyres  USPENSION  ront ear  WHEELS / TYRES  yres (17" wheels) yres (18" wheels yres	215/55 R18 95 H  104.4 (168) 14 19.3 35.4	MacPherson type with rectangular Torsion beam with program  215/60 R17 96 H 215/55 R18 95 H  Star Star 280 /24 (16/17') Drum - 9"  122 (196) 10.3 17.5 31.6	215/60 R17 96 H 215/55 R18 95 H  andard andard andard 106 (170) 10.6 17.9 32.6	215/60 R17 96 H 215/55 R18 95 H 296/26 (16/17') Discs - 290 / 13 107 (173) 10.1 17.5 31.6
umber of steering wheel turns with standard tyres  USPENSION Ont ear  VHEELS / TYRES  vres (17" wheels) rres (18" wheels)  RAKING SYSTEM  nti-locking Braking Systems (ABS) ectronic Brake Distribution (EBD) ont: Ventilated Discs (mm) / width (mm) ear: Drum (T) / Discs (DP) Ø (mm) - width (mm)  ERFORMANCE  aximum Speed mph (kph) 62 mph in seconds (0-100 km/h) canding 400 metres (s) canding 400 metres (s) canding kilometre (s)  UEL CONSUMPTION AND EMISSIONS* ombined (mpg)	215/55 R18 95 H  104.4 (168) 14 19.3 35.4  47.9 - 47	MacPherson type with rectangular Torsion beam with program  215/60 R17 96 H 215/55 R18 95 H  Star Star 280 /24 (16/17') Drum - 9"  122 (196) 10.3 17.5 31.6	215/60 R17 96 H 215/55 R18 95 H  andard andard 106 (170) 10.6 17.9 32.6	215/60 R17 96 H 215/55 R18 95 H 296/26 (16/17') Discs - 290 / 13 107 (173) 10.1 17.5 31.6
umber of steering wheel turns with standard tyres  USPENSION  ront ear  WHEELS / TYRES  /res (17" wheels) /res (18" wheels)  RAKING SYSTEM nti-locking Braking Systems (ABS) lectronic Brake Distribution (EBD) ront: Ventilated Discs (mm) / width (mm) ear: Drum (T) / Discs (DP) Ø (mm) - width (mm)  PERFORMANCE  laximum Speed mph (kph) - 62 mph in seconds (0-100 km/h) tanding 400 metres (s)  UEL CONSUMPTION AND EMISSIONS* combined (mpg) combined (mpg) combined (mpg) combined (L/100 km)	215/55 R18 95 H  104.4 (168) 14 19.3 35.4  47.9 - 47 5.9 - 6.0	MacPherson type with rectangular Torsion beam with program  215/60 R17 96 H 215/55 R18 95 H  Star Star 280 /24 (16/17') Drum - 9"  122 (196) 10.3 17.5 31.6  48.7 - 47.9 5.8 - 5.9	215/60 R17 96 H 215/55 R18 95 H  and ard and a	215/60 R17 96 H 215/55 R18 95 H 296/26 (16/17') Discs - 290 / 13 107 (173) 10.1 17.5 31.6
umber of steering wheel turns with standard tyres  USPENSION  ront ear  VHEELS / TYRES  yres (17" wheels) yres (18" wheels)  RAKING SYSTEM  nti-locking Braking Systems (ABS) lectronic Brake Distribution (EBD) ront: Ventilated Discs (mm) / width (mm) ear: Drum (T) / Discs (DP) Ø (mm) - width (mm)  PERFORMANCE  Laximum Speed mph (kph) 62 mph in seconds (0-100 km/h) tanding 400 metres (s) tanding kilometre (s)  UEL CONSUMPTION AND EMISSIONS*  ombined (mpg) ombined (L/100 km) //LTP CO <sub>2</sub> (g/km)	215/55 R18 95 H  104.4 (168) 14 19.3 35.4  47.9 - 47	MacPherson type with rectangular Torsion beam with program  215/60 R17 96 H 215/55 R18 95 H  Star Star 280 /24 (16/17') Drum - 9"  122 (196) 10.3 17.5 31.6	215/60 R17 96 H 215/55 R18 95 H  andard andard 106 (170) 10.6 17.9 32.6	215/60 R17 96 H 215/55 R18 95 H 296/26 (16/17') Discs - 290 / 13 107 (173) 10.1 17.5 31.6
JUSPENSION  FORT  FORT  WHEELS / TYRES  SYRES (17" wheels)  BRAKING SYSTEM  Inti-locking Braking Systems (ABS)  JUSPENSION  BRAKING SYSTEM  Inti-locking Brake Distribution (EBD)  FORT  F	215/55 R18 95 H  104.4 (168) 14 19.3 35.4  47.9 - 47 5.9 - 6.0 133 - 135	MacPherson type with rectangular Torsion beam with program  215/60 R17 96 H 215/55 R18 95 H  Star Star 280 /24 (16/17') Drum - 9"  122 (196) 10.3 17.5 31.6  48.7 - 47.9 5.8 - 5.9 131 - 133	106 (170) 10.6 17.9 32.6 56.5 4.9 113-114	215/60 R17 96 H 215/55 R18 95 H 296/26 (16/17') Discs - 290 / 13 107 (173) 10.1 17.5 31.6 201.8 - 217.3 1.3 - 1.4 33-36
umber of steering wheel turns with standard tyres  USPENSION  ront ear  WHEELS / TYRES  yres (17" wheels) yres (18" wheels) sea KKING SYSTEM inti-locking Braking Systems (ABS) lectronic Brake Distribution (EBD) ront: Ventilated Discs (mm) / width (mm) ear: Drum (T) / Discs (DP) Ø (mm) - width (mm)  PERFORMANCE laximum Speed mph (kph) - 62 mph in seconds (0-100 km/h) tanding 400 metres (s) tanding 400 metres (s) tanding kilometre (s)  UEL CONSUMPTION AND EMISSIONS* ombined (mpg) ombined (L/100 km) /LTP CO <sub>2</sub> (g/km)  VEIGHT erb Weight (Excluding Driver) (kg)	215/55 R18 95 H  104.4 (168) 14 19.3 35.4  47.9 - 47 5.9 - 6.0 133 - 135	MacPherson type with rectangular Torsion beam with program  215/60 R17 96 H 215/55 R18 95 H  Star Star 280 /24 (16/17') Drum - 9"  122 (196) 10.3 17.5 31.6  48.7 - 47.9 5.8 - 5.9 131 - 133	215/60 R17 96 H 215/55 R18 95 H  andard andard  106 (170) 10.6 17.9 32.6  56.5 4.9 113-114	215/60 R17 96 H 215/55 R18 95 H 296/26 (16/17') Discs - 290 / 13 107 (173) 10.1 17.5 31.6 201.8 - 217.3 1.3 - 1.4 33-36
JUSPENSION  FORT	215/55 R18 95 H  104.4 (168) 14 19.3 35.4  47.9 - 47 5.9 - 6.0 133 - 135	MacPherson type with rectangular Torsion beam with program  215/60 R17 96 H 215/55 R18 95 H  Star Star 280 /24 (16/17') Drum - 9"  122 (196) 10.3 17.5 31.6  48.7 - 47.9 5.8 - 5.9 131 - 133	215/60 R17 96 H 215/55 R18 95 H  and ard hadrd  106 (170) 10.6 17.9 32.6  56.5 4.9 113-114	215/60 R17 96 H 215/55 R18 95 H 296/26 (16/17') Discs - 290 / 13 10.1 17.5 31.6 201.8 - 217.3 1.3 - 1.4 33-36
umber of steering wheel turns with standard tyres  USPENSION  Front ear  WHEELS / TYRES yres (17" wheels) yres (18" wheels)  BRAKING SYSTEM nti-locking Braking Systems (ABS) lectronic Brake Distribution (EBD) Front: Ventilated Discs (mm) / width (mm) ear: Drum (T) / Discs (DP) Ø (mm) - width (mm)  PERFORMANCE  Iaximum Speed mph (kph) - 62 mph in seconds (0-100 km/h) tanding 400 metres (s) tanding 400 metres (s)  UEL CONSUMPTION AND EMISSIONS*  Ombined (L/100 km) //LTP CO <sub>2</sub> (g/km)  WEIGHT  Erb Weight (Excluding Driver) (kg) ayload (kg) (min/max) Fross Vehicle Weight (kg)	215/55 R18 95 H  104.4 (168) 14 19.3 35.4  47.9 - 47 5.9 - 6.0 133 - 135	MacPherson type with rectangular Torsion beam with program  215/60 R17 96 H 215/55 R18 95 H  Star Star 280/24 (16/17') Drum - 9"  122 (196) 10.3 17.5 31.6  48.7 - 47.9 5.8 - 5.9 131 - 133	106 (170) 10.6 17.9 32.6 56.5 4.9 113-114	215/60 R17 96 H 215/55 R18 95 H 296/26 (16/17') Discs - 290 / 13 107 (173) 10.1 17.5 31.6 201.8 - 217.3 1.3 - 1.4 33-36
umber of steering wheel turns with standard tyres  USPENSION  ront ear  WHEELS / TYRES  yres (17" wheels) yres (18" wheels)  BRAKING SYSTEM  nti-locking Braking Systems (ABS) lectronic Brake Distribution (EBD) ront: Ventilated Discs (mm) / width (mm) ear: Drum (T) / Discs (DP) Ø (mm) - width (mm)  PERFORMANCE  laximum Speed mph (kph) -62 mph in seconds (0-100 km/h) tanding 400 metres (s) tanding kilometre (s)  UEL CONSUMPTION AND EMISSIONS*  ombined (Ly100 km) /LTP CO <sub>2</sub> (g/km)  VEIGHT erb Weight (Excluding Driver) (kg) ayload (kg) (min/max)	215/55 R18 95 H  104.4 (168) 14 19.3 35.4  47.9 - 47 5.9 - 6.0 133 - 135	MacPherson type with rectangular Torsion beam with program  215/60 R17 96 H 215/55 R18 95 H  Star Star 280 /24 (16/17') Drum - 9"  122 (196) 10.3 17.5 31.6  48.7 - 47.9 5.8 - 5.9 131 - 133	215/60 R17 96 H 215/55 R18 95 H  and ard hadrd  106 (170) 10.6 17.9 32.6  56.5 4.9 113-114	215/60 R17 96 H 215/55 R18 95 H 296/26 (16/17') Discs - 290 / 13 10.1 17.5 31.6 201.8 - 217.3 1.3 - 1.4 33-36

SERVICE INTERVALS

Service intervals

A Service : 12 months or 18,000 miles for the first service then every 24 months or 18,000 miles B Service : 24 months or 18,000 miles

<sup>\*</sup>WLTP figures shown are for comparability purposes; only compare figures with vehicles tested to the same technical procedures. Actual real world driving results may vary depending on factors such as weather conditions, driving styles, vehicle load or any accessories fitted after registration. WLTP is a new test used for fuel consumption and CO<sub>2</sub> figures. Please visit renault.co.uk/configure for WLTP figures for any selected options. A Total powertrain output which includes the petrol engine and the two electric motors combined

# Accessories



- **1. Shark Antenna.** Add a sporty touch with the Shark Antenna, perfectly integrated in to the shape of your Renault CAPTUR. Compatible with digital audio broadcasts (DAB).
- 2. Standard Boot Liner. Essential for protecting the boot of your Renault CAPTUR and transporting larger objects. The liner fits the boot of your vehicle perfectly and it's semi-rigid material makes it easy to both fit and clean.
- 3. Illuminated CAPTUR Door Sills.\* An elegant and modern touch everytime you open the doors of your Renault CAPTUR. Finished with the CAPTUR logo, these sills also protect your vehicle's doors from damage.
- **4. QuickFix Roof Bars.** Easy and quick to fit without any tools using the innovative QuickFix mounting system. Ideal for transporting a bicycle rack, ski rack or roof box and increasing the vehicle's load capacity.
- \* Also available in a non-illuminated version.

Some accessories require the vehicle to be registered before fitment. Your selected dealer will be able to offer further advice on this and provide you with a quote for fitment for vehicles already in dealer stock. Accessories are fitted post production and may have an impact on WLTP fuel (actual) consumption and  $\mbox{CO}_2$  figures.

For more information, consult the Renault Captur accessories brochure. For prices, please refer to Renault Car Price Guide.









### Renault Services

#### **5 Year Warranty**

Your Renault car is covered by a warranty package for up to 5 years from date of first registration with unlimited mileage during the first 24 months, then limited to a total of 100,000 miles or 5 years, whichever comes first. Your Renault Dealer is able to repair or replace without charge, parts that are found to have a material or assembly defect that is recognised by Renault. The paintwork warranty runs for 3 years and the anticorrosion warranty for 12 years.

#### 3 Year Roadside Assistance

Should you need it, we'll provide emergency roadside repairs or tow you to the nearest Renault Dealer. This service is available 24 hours a day and is provided for 36 months from the date of first registration (unlimited mileage for first 24 months, then limited to a total of 60,000 miles or 3 years, whichever comes first). Assistance is provided within the UK & Northern Ireland only at roadside, home and includes national recovery and onward travel. Renault Assistance applies to mechanical or electrical defects which are covered by warranty.

For Renault Assistance Terms and Conditions please visit www. renault.co.uk/assistance

#### EasyLife Service Plan

Renault's EasyLife Service Plan is the ultimate package to provide care free servicing for the first 3 years or 30,000 miles (which ever is sooner). It really is the hassle free way to take care of our Renault and benefits from;

- Inflation Proof Servicing You know exactly what you'll pay and there are no hidden costs
- Peace of Mind No matter where life takes you, we'll be there in over 5000 workshops across Europe
- Renault Expertise & Quality Our highly trained technicians know your Renault inside out

The EasyLife Service Plan contains Renault services in-line with the manufacturer's service schedule, plus comes with a complimentary vehicle health check to ensure your Renault is in the best condition possible.

EasyLife servicing and warranty enhancements also available. Refer to the Price Guide for more details.

One off\* and monthly\*\* payment options available.

#### Finance options\*\*\*

There are a wide variety of ways in which the purchase of a new vehicle can be financed. Renault Finance offers all of them, so whether you're a fleet buyer or private buyer, Renault Finance is ideally placed to tell you which plan or combination of plans best suits your needs and circumstances.

#### Renault car insurance<sup>1</sup>

A car as well designed as your Renault deserves an insurance policy to match. Renault Insurance has been specifically created to provide superb protection for you and your car. Unlike most other UK insurers, in the event of an accident, Renault Insurance will have your Renault repaired at a Renault Approved Bodyshop using only Renault approved parts and approved repair methods. This maintains your Renault's safety rating, protects its resale value and preserves its Renault warranty'. Renault Insurance also offers a courtesy car for the duration of a repair at a Renault Approved Bodyshop.

Renault car insurance: 0330 102 7794† www.renaultcarinsurance.co.uk

Lines are open Mon - Thurs 8.30am - 7pm, Fri 9am - 6pm, Sat 9am - 5pm

#### Renault iCare

Is an innovative Service, Maintenance & Repair product that supplies Business customers with a fully supported, managed hassle free service and maintenance package.

Renault iCare is a "Pay-As-You-Go" product that insures your vehicle is maintained by Renault technical experts when work is required.

iCare provides the following benefits:

- Full Service, Maintenance & Repair cover in the Renault Dealer Network
- Tyres can be included within the contract at an additional fixed cost
- Ancillary equipment can also be included (at an additional fixed monthly cost)
- Excludes: Damage/Neglect/Abuse/Glass & Bulbs

- · A fixed, pre agreed pence per mile rate
- · No excess mileage charges at the end of the contract
- · No pooled mileage administration
- · Minimalise downtime

For more information and to obtain a quote based on your requirements, please speak to your local Renault Business dealer or visit www.renault.co.uk/icare

#### **Customer Relations**

Renault knows the value of communicating with its customers and we have established effective ways to keep in touch with you. If after speaking to your local Renault dealership you are not completely satisfied, please contact the Renault UK Customer Relations Team on 0344 3350000<sup>†</sup> (Mon-Fri 8.00am to 6.00pm. Closed on Bank Holidays. Live Chat Mon-Fri 8.00am to 9.00pm). You can also visit our website www.renault.co.uk or write to us at: Renault UK Ltd, The Rivers Office Park, Denham Way, Maple Cross, Rickmansworth, Hertfordshire, WD3 9YS.



0 5-year warranty valid on new cars (except Trafic passenger). Exclusions and limitations apply. For Warranty Terms and Conditions please visit www.renault.co.uk/warranty. \*The EasyLife Service Plan offer is available for all retail vehicles and valid at participating dealers only or Renault.co.uk and can be purchased up to 12 months after registration or before the first service (whichever is sooner). Vehicles must be ordered between 01 July 2022 to 30 September 2022 and registered to 31 December 2022. \*\*The EasyLife Service Plan is a valiable for eligible retail vehicles on a 36 or 48 monthly payment option and are only available at point of signing a finance agreement provided by Renault Finance. Rivers Office Park, Denham Way, Rickmansworth, WD3 Services and indemnities may be required. You must be at least 18 and a UK resident (excludes Isle of Man and Channel Islands) and over the 18 to apply for finance. Terms 6 Conditions apply. \*\*\*Finance provided by Renault Finance, P.O. Box 149, Watford, WD17 1FJ. Guarantees and indemnities may be required. You must be at least 18 and a UK resident (excludes Isle of Man and Channel Islands) to apply. Subject to status, terms and conditions apply. \*\*Calls to 0330 numbers are free if used as part of your inclusive mobile minutes and are charged at local rates from landlines. Alf your insurer uses non-approved parts which subsequently fail, they may not be covered under your manufacturer's warranty. \*\*Penault Insurance is arranged and administered by Verex Insurance Services Ltd arranges policies from a panel of insurers, details are available on request.

